

# THAT NivuFlow 750 High accurate flow new measurement for slightly polluted and dirty media in part filled and full pipes, channels and more



# The consequent further development of our proven transmitter family


Flow measurement systems by NIVUS stand for innovation, reliability and highest accuracy.

NivuFlow 750 is a fixed transmitter for continuous flow measurement, flow control as well as for storage of measurement values recorded in slight to heavily polluted media featuring various consistencies.

It is designed for use in open channels, closed and part full pipes with various shapes and dimensions.

















# Flow measurement systems at the highest technical level

- Very high measurement accuracy
- Suitable even for very difficult applications
- Real-time measurement of real flow velocity profiles
- Intuitive, modern operating concept for quick and easy initial start-up
- Integrated numeric flow models
- Measurement in channels, part filled and full pipes as well as flumes
- Weatherproof version for outdoor use
- Ex approval Zone 1
- MCERTS (in preparation)

- High-resolution graphic daylight display
- Extensive diagnostic functions for reliable initial start-up and quick maintenance
- Compact construction for narrow switching cabinets
- Quick wiring thanks to easily accessible connection points
- Universal, standardised interfaces for easy integration
- Online connection/data transmission and remote maintenance via Internet



## **Typical Applications**

WWTPs, channel networks, discharge constructions, industrial wastewater networks, measurement places for billing, intakes, drainage lines, return sludge lines, recirculation lines and many more

# The right sensor for each application

The complete flow measurement system consists of the NivuFlow 750 transmitter and the appropriate sensors.

For flow velocity measurement starting at flow levels as low as 3 cm up to several meters in pipes, flumes and channels of various shapes and dimensions there is a wide selection of sensors available: flow velocity sensors with and without integrated flow level measurement as well as air-ultrasonic flow level sensors.

> Air-ultrasonic sensor for level measurement, installed in flume crown

#### Your benefits

- Absolutely zero point stable and drift-free sensors
- Low installation expenses through perfectly matched mounting accessories
- Installation under process conditions
- Various sensor constructions guarantee the best solution for each application
- Digital signal transmission for errorfree connections over long distances
- Ex approval Zone 1



**Flow velocity sensors** for installation on the channel bottom or channel walls



# Perfect solutions even under diffcult conditions







High accurate measurement i part filled pipes




You need an individual solution to your measuring problem or you are interested in more application examples? Just talk to us.

NivuFlow is available as unit for installation in control cabinet or with a robust field enclosure







# Nivu Flow 750 - Universal transmitter

The intuitive one-hand operation and the bright high-resolution colour display allow quick, easy and cost-efficient commissioning on site. Additional input devices or software are not required.

The latest integrated numeric discharge models enable more accurate, more stable and more reliable determination of flow rates even under very difficult measurement conditions.

The 3D flow profile is calculated in real time and is reproducibly and verifiably indicated on the transmitter display.

Factors influencing the calculation results such as channel shapes, discharge behaviour and wall roughness are considered during flow calculation.


In addition to the compact DIN rail version there is a weatherproof field unit available featuring appropriate connection space for outdoor installation











3-D flow profile



Screen display measuring place




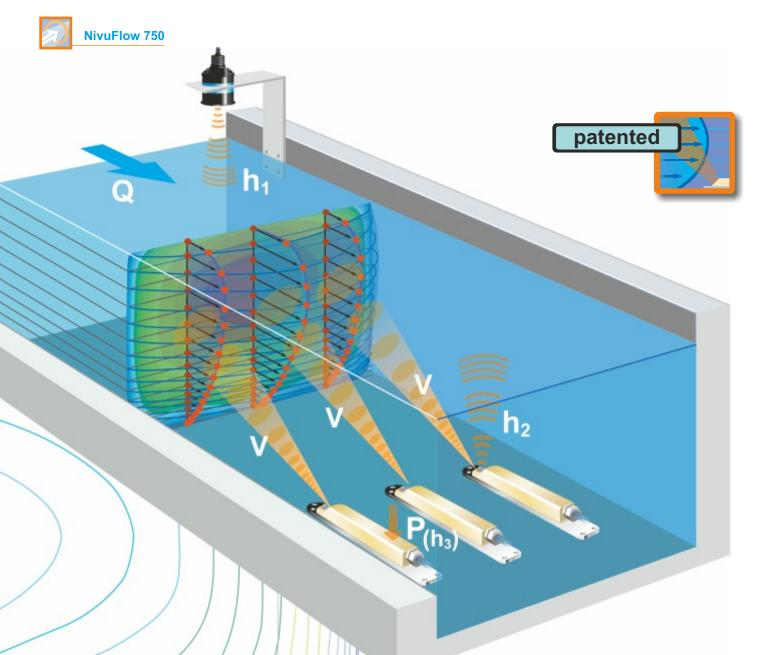
Screen display Level sensors





You can find the complete specifications in the instruction manual or on www.nivus.com



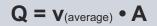


# How the NivuFlow 750 measures



The flow measurement principle as video under: www.nivus.com

Flow cannot be measured directly. Multiple factors are required to detect the flow Q: average flow velocity and the flow cross section. This leads to the general formula:



The flow cross section A is investigated by continuously measuring the filling level considering the channel shape.

The flow velocity is detected via the velocity of the particles. Most media contain a certain load of dirt particles or gas bubbles which move in the same velocity as the liquid itself.



#### Level measurement (h)

Accurate flow measurements require precise and reliable level detection under all hydraulic conditions. The development of a level measurement system with multiple redundancy is a result of our many years of experience. Combining hydrostatic measurement, water-ultrasound and airultrasound provides solutions for all measurement tasks.

External 4- 20 mA level sensors such as "i-Series" sensors or NivuBar Plus can be connected additionally.

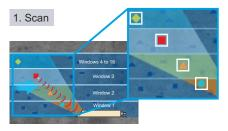


#### Flow velocity measurement (v) using cross correlation

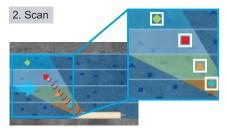
The measurement method used for flow velocity determination is based on the principle of ultrasonic reflection. One of the most modern and most efficient measurement methods for flow velocity detection is the cross correlation method by NIVUS.

Existing reflectors within the medium (particles, minerals or gas bubbles) are scanned using an ultrasonic impulse with a defined angle.

The resulting echoes are saved subsequently as images or echo patterns.



A few milliseconds later a second scan follows. The resulting echo patterns are saved as well.



By correlating/comparing the saved signals, the positions of unambiguously identifiable reflectors can be identified. Since the reflectors have moved with the medium, they can be identified at varying positions in the images.

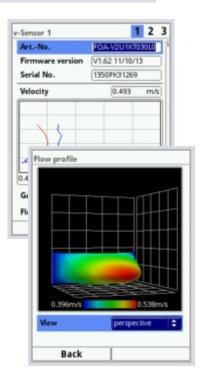


Overlay of image patterns

Considering the beam angle it is possible to directly compute the particle velocity and hence the medium flow velocity from the temporal shift of the reflectors.

This allows to obtain highly accurate readings without the need to perform additional calibration measurements.

	Position	v average	vraw
1	0.065 m	0.392 m/s	0.423 m/s
2	0.074	0.403	0.421
3	0.080	0.399	0.379
4	0.088	0.410	0.393
5	0.096	0.436	0.441
6	0.106	0.481	0.507
7	0.117	0.499	0.490
8	0.129	0.522	0.504
9	0.144	0.532	0.512
10	0.160	0.542	0.522
11	0.179	0.560	0.526
12	0.201	0.546	0.512
13	0.226	0.555	0.510
14	0.257	0.547	0.502
15	0.292	0.540	0.500
16	0.333	0.531	0.503



The NivuFlow 750 uses up to 9 x 16 gates for flow measurement. A flow profile can be directly indicated on the display.

#### Your benefits

- Highest measurement accuracy
- Stable readings
- No calibration required
- Determination and indication of flow profiles





#### On site from anywhere

- Integrated data logger for high data security
- Saved data can be recalled at any time
- Online operation and online setting of parameters (remote control)
- Quick and comprehensive remote diagnostics of entire measurement places

# **Latest Technologies**

Based on the latest hydraulic models, the NIVUS-COSP system from the individual measurement spots computes a dense measurement network covering the entire flow cross section.

The NivuFlow 750 provides options for remote maintenance, remote diagnostics and the flexible integration into process conducting systems and telecontrol networks.

- Scientifically tested, channelspecific mathematical real-time flow models.
- Calculation of flow velocity distributions in proximity to walls and horizontal velocity profiles.
- Velocity integration covering the entire cross section.
- Ideal to investigate average flow velocities in flumes with hydraulic disturbances.

#### EX Separation Module iXT / Multiplexer MPX

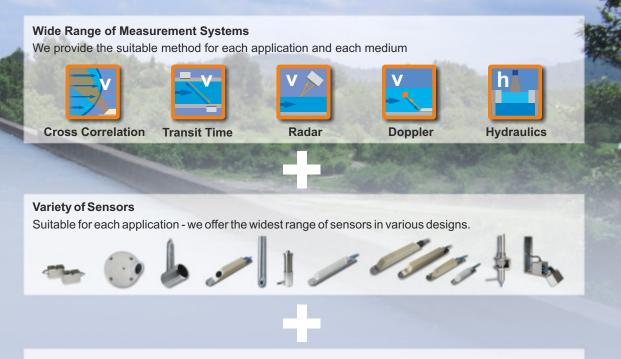
The Ex separation module iXT is a Multiplexer used for sensor connection in Ex zone 1. The Multiplexer Type MPX allows the electronic combination of up to 3 flow velocity sensors and 3 level sensors on site.

Technical Informati		
Power supply Protection	12 V DC, max. power consumption 9 W (typ. 7 W), supplied by transmitter IP20	
Ex approval iXT	ATEX and IECEx, ATEX: TÜV14ATEX142076, IECEx: TUN14.0014	
Inputs	1 (optional 2) x analog 4-20 mAloop-powered sensor connection Ex ib Gb IIB, one of them HART compatible 2 (optional 4) x sensor connection Ex ib Gb IIB with RS485 interface	
Outputs	RS 485 to transmitter	
	You can find the complete specifications in the instruction manual or on www.nivus.con	



### **NIVUS - Instrumentation for Water Industry**

The suitable solution for each application. Tried and tested measurement systems to perfectly fit your needs. Measurement systems which measure right what they should, reliably and accurately - even under difficult conditions. This is our claim!



#### Measurement Systems and System Control

We provide the entire portfolio from easy-to-operate transmitters with integrated numeric models through complete process control systems.



#### Competent Advice

Our experts are able to draw on many years of experience of measuring in the water and wastewater area. This allows to develop the best possible solutions for your applications.

#### Your benefits

- Accurate and reliable measurement results
- Perfectly dimensioned measurement systems
- Saves costs thanks to quick and easy installation and commissioning procedures
- Low personnel expenses through integrated systems
- One competent contact person for all components



#### NIVUS GmbH

Im Taele 2 75031 Eppingen, Germany Phone: +49 (0)7262 9191-0 Fax: +49 (0)7262 9191-999 E-Mail: info@nivus.com Internet: www.nivus.com

#### NIVUS AG

Hauptstrasse 49 8750 Glarus, Switzerland Phone: +41 (0)55 6452066 Fax: +41 (0)55 6452014 E-Mail: swiss@nivus.com Internet: www.nivus.com

#### **NIVUS** Austria

Mühlbergstraße 33B 3382 Loosdorf, Austria Phone: +43 (0)2754 567 63 21 Fax: +43 (0)2754 567 63 20 E-mail: austria@nivus.com Internet: www.nivus.com

#### NIVUS Sp. z o.o.

ul. Hutnicza 3 / B-18 81-212 Gdynia, Poland Phone: +48 (0)58 7602015 Fax: +48 (0)58 7602014 E-Mail: poland@nivus.com Internet: www.nivus.pl

#### **NIVUS France**

14, rue de la Paix 67770 Sessenheim, France Phone: +33 (0)3 88071696 Fax: +33 (0)3 88071697 E-Mail: france@nivus.com Internet: www.nivus.fr

#### NIVUS Ltd.

Wedgewood Rugby Road Weston under Wetherley Royal Leamington Spa CV33 9BW, Warwickshire, UK Phone: +44 (0)1926 632470 E-Mail: info@nivus.com Internet: www.nivus.com

#### NIVUS Middle East (FZE)

Building Q 1-1, ap. 055 P.O. Box: 9217 Sharjah Airport International Free Zone Phone: +971 6 55 78 224 Fax: +971 6 55 78 225 E-Mail: middle-east@nivus.com Internet: www.nivus.com

#### NIVUS Korea Co. Ltd.

#2502, M Dong, Technopark IT Center 32 Song-do-gwa-hak-ro, Yeon-su-gu, INCHEON, Korea 406-840 Phone: +82 32 209 8588 Fax: +82 32 209 8590 E-Mail: korea@nivus.com Internet: www.nivus.com